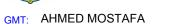


## MONTHLY MEMBERSHIP PROGRESS REPORT

District 351

Results as of: 04/30/2019

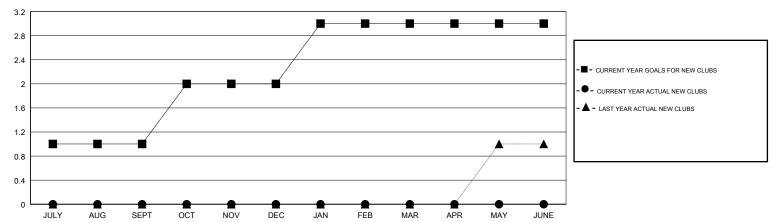


## **LOCATION LEBANON**

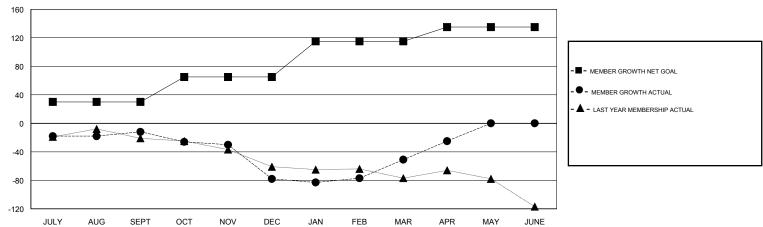
**GMT CA** 

Clubs				Members			
RESULTS FOR 2018-2019				RESULTS FOR 2018-2019			
QUARTER	NEW CLUB GOAL	NEW CLUBS	DROPPED CLUBS	QUARTER	MEMBER GROWTH NET GOAL	MEMBER GROWTH ACTUAL	DROPPED MEMBERS ACTUAL (including transfers)
JULY/AUG/SEPT	1	0	0	JULY/AUG/SEPT	30	36	45
OCT/NOV/DEC	1	0	0	OCT/NOV/DEC	35	34	98
JAN/FEB/MAR	1	0	2	JAN/FEB/MAR	50	63	32
APR/MAY/JUNE	0	0	0	APR/MAY/JUNE	20	34	5

## GOALS AND ACTUAL NEW CLUBS CUMULATIVE



## GOALS AND ACTUAL MEMBERS CUMULATIVE



DROPPED CLUBS: 2  DROPPED MEMBERS		55 CLUBS OF 116 ADDED 1 OR MORE NEW MEMBERS	GENDER DISTRIBUTION  MALE 1,308 (54.12%)  FEMALE 1,109 (45.88%)  Women Percentage Fiscal Year Goal: 50%	
DECEASED	3	CLICK HERE FOR CUMULATIVE	TOTAL FAMILY UNIT MEMBERS	643
CLUB CANCELLED	0	MEMBERSHIP DATA		261
OTHER	177		FAMILY MEMBERS PAYING HALF DUES	361
TOTAL	180			